

Instruction manual Blend Taq™ and Blend Taq™ -Plus- 2004

F0938K

Blend Taq[™] / Blend Taq[™] Plus-

Store at -20°C

Contents

- [1] Introduction
- [2] Components
- [3] Quality testing
- [4] Primer design
- [5] Cloning of PCR products
- [6] Protocol
 - 1. Standard reaction setup
 - 2. Cycling conditions
- [7] Examples
- [8] Troubleshooting
- [9] Related products
- [10] References

CAUSION

All reagents in this kit are intended for research purposes. Do not use for diagnosis or clinical purposes. Please observe general laboratory precaution and utilize safety while using this kit.



[1] Introduction

Description

Blend TaqTM and Blend TaqTM -Plus- are highly efficient Taq-based DNA polymerases developed based on the Barns' method.¹¹ This method uses a DNA polymerase which lacked 3'→5' exonuclease (proofreading) activity (e.g., Taq DNA polymerase) and a small amount of an archaeal DNA polymerase with proofreading activity. Because the proofreading activity repairs misincorporated nucleotide bases causing the termination of the polymerase reaction, PCR with a 'mixed' enzyme solution enables highly efficient amplification.

The enzyme solution of Blend TaqTM -Plus- contains anti-Taq DNA polymerase antibodies that inhibit polymerase activity, allowing for Hot Start PCR.

Blend Taq^{TM} and Blend Taq^{TM} -Plus- generate dA overhang-ended PCR products. Therefore, the PCR products can be cloned using a standard TA-cloning method.

Features

- -This enzyme is effective for the amplification of various targets from small template amounts. The elongation ability of this enzyme is much greater than that of the normal Taq DNA polymerase.
- -Hot Start technology using anti-Taq DNA polymerase antibodies results in highly efficient amplification. <Blend Taq^{TM} (Code No. BTQ-101) does not use hot start>
- -The PCR error ratio of this enzyme is approximately 3-4 times less than that of Taq DNA polymerase.

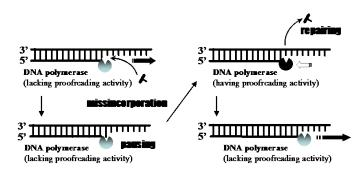


Fig. 1. The principles of the Barns' technology.

[2] Components

The provided reagents include the following components for 200 reactions:

<blend taq<sup="">TM></blend>	Blend Taq TM (2.5 U/μL)	100 μL
	10x PCR Buffer for Blend Taq TM	1.0 mL
	2 mM dNTPs	1.0 mL
<blend taq<sup="">TM -Plus-></blend>	Blend Taq TM -Plus- (2.5 U//μL)*	100 μL
Dicha raq -r lus->	10x PCR Buffer for Blend Taq TM	1.0 mL
	2 mM dNTPs	1.0 mL

^{*}This enzyme solution contains anti-Taq DNA polymerase antibodies.

JAPAN TOYOBO COLLIT

TOYOBO CO., LTD. Tel(81)-6-6348-3888 www.toyobo.co.jp/e/bio tech_osaka@toyobo.jp **CHINA**

TOYOBO (SHANGHAI) BIOTECH, CO., LTD. Tel (+86)-21-58794900



[3] Quality Testing

Quality check was performed by amplifying the human β-globin gene (17.5 kb).

[4] Primer Design

PCR primers should be designed according to general guidelines. For the amplification of a long target (\geq 6 kb), the melting temperature (Tm) of the primers should be set over 70 °C.

[5] Cloning of PCR products

The PCR products of Blend Taq^{TM} and Blend Taq^{TM} -Plus- can be cloned according to a standard TA-cloning method.

[6] Protocol

1. Standard reaction setup

The following procedures are designed to be used with the components provided in this kit. Before preparing the reaction mixture, all components should be completely thawed, except for the enzyme solution.

Component	Volume	Final Concentration
10x Buffer	5 μL	1 x
2 mM dNTPs*	5 μL	0.2 mM each
10 pmol/μL Primer #1	1 μL	0.2 μΜ
10 pmol/μL Primer #2	1 μL	0.2 μΜ
Template DNA	$X \mu L = \begin{cases} 1 & \text{if } 1 & \text{if } 1 \\ 1 & \text{if } 1 \end{cases}$	- Genomic DNA 10-1000 ng/50 μL Plasmid DNA 1-50 ng/50 μL cDNA ≤200 ng (RNA equiv.)/50 μL E. coli cells (small amount)
PCR grade water	YμL	
Blend Taq TM (2.5 U/ μ L) or	0.5 μL	1.25 U / 50 μL
Blend Taq TM -Plus (2.5 U/μL		
Total reaction volume	50 μL	

^{*} Do not use dNTPs from other kits or companies.

Notes:

-Thin-wall tubes are recommended for PCR use. A total reaction volume of 50 μL is recommended.

-For amplification of a long target (\geq 10 kb), the final concentration of dNTPs should be 0.3-0.4 mM.



2. Cycling conditions

The following cycling steps are recommended.

(1) Cycling conditions for < 6kb targets.

< 3-step cycle >		_	
Pre-denaturation	94 °C, 2 min.	_	
Denaturation	94 °C, 30 sec.	\leftarrow	
Annealing	Tm-[5-10] °C*, 30 sec.		25-35 cycles
Extension	72 °C, 1 min./kb	\Box	

^{*}Tm value of the primer minus 5°C-10°C

(2) Cycling conditions for \geq 6kb products.

< 2-step cycle >		
Pre-denaturation	94 °C, 2 min.	
Denaturation	94 °C, 30 sec.	25-35 cycles
Extension	68 °C, 1 min./kb	


Note: If the Tm value of the primer is under 73 °C, the 3-step cycle is recommended.

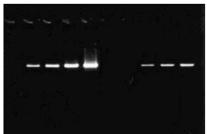
Notes:

- -Extension time should be set at 1min. per 1 kb of target length.
- -For colony-direct PCR, the pre-denaturation step should be set for 4 min.

[7] Examples

Example 1. Comparison of the sensitivity of PCR with a Taq-based PCR enzyme.





Template: Human Genomic DNA Target: β-globin 3.6 kb

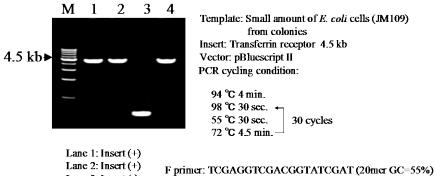
Lane 1: 0 ng human genomic DNA Lane 2: 5 ng human genomic DNA Lane 3: 10 ng human genomic DNA Lane 4: 20 ng human genomic DNA Lane 5: 40 ng human genomic DNA

JAPAN
TOYOBO CO., LTD.
Tel(81)-6-6348-3888
www.toyobo.co.jp/e/bio
tech_osaka@toyobo.jp

CHINA TOYOBO (SHANGHAI) BIOTECH, CO., LTD. Tel (+86)-21-58794900



Example 2. Colony-direct PCR using *E. coli* cells.



Lane 3: Insert (-) Lane 4: Insert (+)

*The primers are designed on the vector.

R primer: CGCTCTAGAACTAGTGGATC (20mer GC=50%)

[8] Troubleshooting

Symptoms	Cause	Solution
	Cycling conditions are not optimal	Lower annealing temperature increments to a maximum of Tm-5 °C.
		Increase the number of cycles by 2-5 cycles.
No PCR product / low yield	Primers are not good	Check the design and/or quality of primers.
	Too much <i>E. coli</i> cells (Colony direct PCR)	Decrease the amount of <i>E. coli</i> cells from colonies.
Smearing / extra band(s)	Cycling conditions are not optimal	Decrease the number of cycles by 2-5 cycles.

[9] Related products

Product name	Package	Code No.
Highly efficient cDNA synthesis kit	100 rxns	FSK-101
ReverTra Ace TM -α-		
Highly efficient reverse transcriptase	10,000 U	TRT-101
ReverTra Ace TM		
RNase inhibitor (Recombinant type)	2,500 U	SIN-201
High Speed PCR enzyme	200 U x1	LDP-101
KOD Dash		
High fidelity PCR enzyme	200 U x1	KOD-201
KOD -Plus-		
Highly reliable PCR enzyme	200 U x1	KFX-101
KOD FX		

[10] References

1) Barns WM, Proc. Natl. Acad. Sci. USA, 91: 2216-2220 (1994)

TOYOBO CO., LTD.
Tel(81)-6-6348-3888
www.toyobo.co.jp/e/bio
tech_osaka@toyobo.jp

CHINA

TOYOBO (SHANGHAI) BIOTECH, CO., LTD. Tel (+86)-21-58794900